Scotia Sustainable Corporate Bond Fund

Class F

February 2022

Reasons for investing

Actively managed, diversified portfolio of investment grade global corporate bonds denominated in U.S. Dollars

- Targets debt securities of high-quality businesses that have strong competitive advantages, industry leadership, financials and a solid track record of value creation
- · Integration of ESG factors in a disciplined fundamental investment process with an emphasis on downside protection

Investment objective

Generate income and preserve wealth by investing in high quality global corporate bonds

Portfolio Manager

JFL Global Investment Management (JFL Global) is wholly owned by Scotiabank and managed over US\$44 billion in assets at December 31, 2020

Fund facts

Net asset value	9.6498
Fund Assets (US\$ million)	2.9
Base currency	USD
Inception date	2021-03-24
Management fee	1.00%
Sales Charges	Sales charges may
	apply
Minimum investment	\$100,000
Subsequent investment	\$100
Benchmark	Bloomberg Barclays US
	Corporate Total Value
	Unhedged USD Index
Asset Class	Income

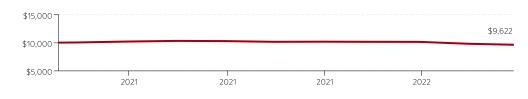
Fund codes

Share class	Fund code	Bloomberg code
Class F	SBF 106F	SCBSGCF KY
Class I	SBF 106I	SCBSGCI KY

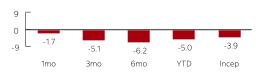
Risk rating

Low	Medium	High
		-

Growth of US\$10,000 since inception



Annualized compound return %

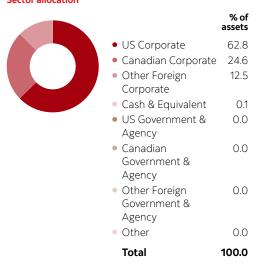


Calen	dar year r	eturn %		
Λ				

	% of assets
 Fixed Income 	99.9
Other	0.1
Total	100.0

Sector allocation

Asset allocation



Top 10 holdings

Security	Maturity date	% of assets
BP CAPITAL MARKETS PLC	2027/09/19	4.8
FORTIS INC	2026/10/04	4.6
JPMORGAN CHASE + CO	2028/02/01	4.5
APPLE INC	2045/02/09	4.5
VISA INC	2025/12/14	4.3
COMCAST CORP	2030/02/01	4.3
MANULIFE FINANCIAL CORP	2027/05/19	4.3
TORONTO DOMINION BANK	2024/06/12	4.1
TOTALENERGIES CAP INTL	2050/05/29	3.9
ANHEUSER BUSCH INBEV	2048/04/15	3.8
WOR		
Total of Top 10 Holdings		43.1
Total Number of Holdings		39
	BP CAPITAL MARKETS PLC FORTIS INC JPMORGAN CHASE + CO APPLE INC VISA INC COMCAST CORP MANULIFE FINANCIAL CORP TORONTO DOMINION BANK TOTALENERGIES CAP INTL ANHEUSER BUSCH INBEV WOR Total of Top 10 Holdings	BP CAPITAL MARKETS PLC 2027/09/19 FORTIS INC 2026/10/04 JPMORGAN CHASE + CO 2028/02/01 APPLE INC 2045/02/09 VISA INC 2025/12/14 COMCAST CORP 2030/02/01 MANULIFE FINANCIAL CORP 2027/05/19 TORONTO DOMINION BANK 2024/06/12 TOTALENERGIES CAP INTL 2050/05/29 ANHEUSER BUSCH INBEV 2048/04/15 WOR Total of Top 10 Holdings

Term to maturity

	% of assets
0 - 3 years	6.0
3 - 5 years	19.8
5 - 10 years	43.4
10+ years	30.8
Total	100.0
Average credit quality Average duration (years)	A 8.20

Geographic allocation

	% of assets
 United States 	62.9
Canada	24.6
Other	12.5
Total	100.0

The Scotia Sustainable Funds "The Funds" are registered with and regulated by Cayman Islands Monetary Authority (the "Monetary Authority"). The Funds are intended for accredited investors only. Net Asset Value information of the Funds can be found on Bloomberg, in the equities section. Scotia Global Asset Management is a business name used by the following legal entities of Scotiabank: Scotiabank & Trust (Cayman) Ltd.; Scotia Fondos S.A. de CV Sociedad Operadora de Sociedades de Inversión; Scotia Administradora General de Fondos Chile S.A.; Scotia Fondos Sociedad Administradora de Fondos Mutuos S.A; Fiduciaria Colpatria S.A.; Scotia Investments Jamaica Ltd; Scotia Investments Trinidad and Tobago Limited ("SITTL"); Scotia Sociedad de Fondos de Inversión S.A; and 1832 Asset Management L.P., a limited partnership, the general partner of which is wholly owned by Scotiabank. Scotia Global Asset Management offers a range of wealth management solutions, including mutual funds, and investment solutions for private clients, institutional clients and managed asset programs. Scotia Sustainable Funds are regulated by the Cayman Islands Monetary Authority. ™ Trademark of The Bank of Nova Scotia, used under license where applicable. In Mexico, Colombia, Chile, and Peru this document shall be exclusively made available to institutional investors and financial intermediaries only (not for public distribution). No securities regulator within Mexico, Colombia, Chile, and Peru has confirmed the accuracy of any information contained herein. JFL Global Investment Management is a Trademark of The Bank of Nova Scotia, used under licence by Jarislowsky, Fraser Limited is a wholly-owned subsidiary of The Bank of Nova Scotia ("Scotiabank") and operates as a distinct business division.

All returns are net of management fees and fund expenses, expressed as a percentage and are based on Class F assets. Returns for periods less than one year are not annualized. The performance data provided is not intended to reflect future value of any mutual fund or returns on investment in any mutual fund. Net Asset Value, Fund Assets and Annualized % return data is as at February 28, 2022.

Portfolio holdings data is as at February 28, 2022.

Inception date provided is the date of first deposit to the Fund. The Fund was incorporated on October 29, 2020.

Important information concerning the investment goals, risks, charges and expenses of investing in mutual funds is contained in the relevant prospectus. Investors should carefully consider these before investing. Copies of the prospectus are available from the financial institution where you are buying the mutual fund and should be read before investing. Commissions, management fees and expenses all may be associated with mutual fund investments. Mutual Funds are not guaranteed or covered by your local Deposit Insurance Corporation, other government deposit insurer, The Bank of Nova Scotia, or its subsidiaries/affiliates, their values change frequently, and you may not get back the original amount you invested. This is for informational purposes only and is subject to change without notice. Always consult your professional tax and legal advisors with respect to your particular circumstances. Nothing herein is intended to constitute an offer or solicitation to transact business for products or services in any jurisdiction where such an offer or solicitation would be unlawful. This does not constitute an invitation to purchase or sell shares of the Funds. Past performance should not be treated as an indicator of future performance. The performance data provided assumes reinvestment of distributions and does not take into account sales charges or management fees, redemptions, distributions or taxes which would have reduced returns. The calculation of total cumulative returns assumes the reinvestment of all interest income at the share price immediately after the distribution of interest income. Performance is subject to variations and is likely to change over time.